<u>liztrosper@gmail.com</u> 972.571.1609



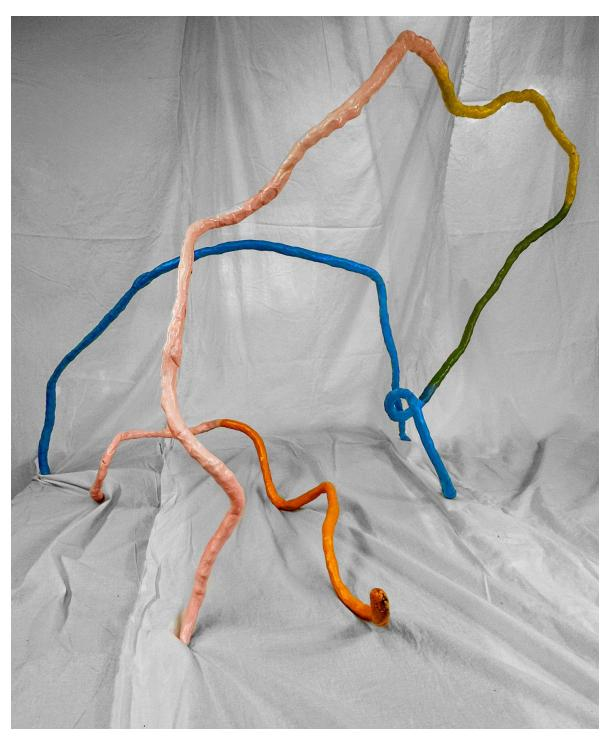
Materializing Video. Work In Progress. Digital Video. 750 paintings on paper. Animation. 2024.



Vision Arc. Digital Video. 353 drawings on paper. Animation. 2024.



Embed. Digital painting. Plotter painting. Acrylic. Sand. Oil. 2024.



The bright cord. Aluminum, epoxy clay, acrylic. 2024.




Connections zine. 2023. Ink on paper. Digital shareable.



MOTHER'S ROOM. Digital paintings. Virtual exhibition in New Art City. 2022.



MOTHER'S ROOM. Digital paintings. Virtual exhibition in New Art City. 2022.



Blue Spine, oil on canvas, 2022




PlasticOno, oil on canvas, 2022



First Lady: Dallas, Fake Chanel from New York and Death

 19×72 inches. Installed on Aldredge House historic Swiss Avenue Mansion. Scanner painting inkjet printed on handmade paper from cheesecloth and acrylic paint. Overpainted with acrylic. 2022.



Mother Savage Suite - Motion paintings, stills from video 2:00 in duration. Full video: https://vimeo.com/751436688 . 2021-2022.







Μ



Mother Savage Suite - Motion paintings, stills from video 2:00 in duration. Full video: https://vimeo.com/751436688. 2021 - 2022



sqeezray. Digital painting as image target for artist-coded AR application, AR app interface screenshots 1 and 2, 2021-2022



Instagram Cycle, 2021, a series of digital paintings made using both digital and traditional painting techniques and exploring the bright and beautiful textures of the media involved. The works exist as digital shareables and as monoprints on artist-made paint skins on wood.



Instagram Cycle, 2021, a series of digital paintings made using both digital and traditional painting techniques and exploring the bright and beautiful textures of the media involved. The works exist as digital shareables and as monoprints on artist-made paint skins on wood.




Instagram Cycle, 2021, a series of digital paintings made using both digital and traditional painting techniques and exploring the bright and beautiful textures of the media involved. The works exist as digital shareables and as monoprints on artist-made paint skins on wood.



Instagram Cycle, 2021, a series of digital paintings made using both digital and traditional painting techniques and exploring the bright and beautiful textures of the media involved. The works exist as digital shareables and as monoprints on artist-made paint skins on wood.




touchscreen, digital shareable and vinyl on wall, 2021





Dandelion and Rose Mural 34'x12' site specific vinyl mural 2020










Dandelion and Rose ebook 33 page PDF. 2020



representational painting, (2020), digital video, 1920x1080, 15 minutes https://www.voutube.com/watch?v=JPaT5j1MgFE



Installation view. LIZ TROSPER at The Wilcox Space. 2019.



Installation view. LIZ TROSPER at The Wilcox Space. 2019.



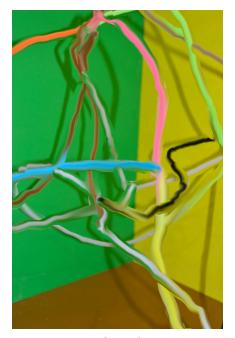
matimage225 (2019) digital painting presented on deconstructed HD1080 monitor



Liz Trosper, *matimage214* (2019) digital painting presented on deconstructed HD1080 monitor




matimage131 (2019) digital painting presented on deconstructed HD1080 monitor



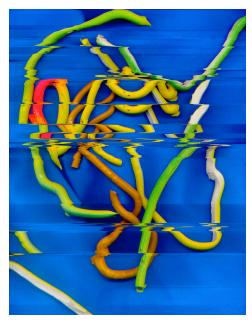
matimage136 (2019) digital painting presented on deconstructed HD1080 monitor



laced gamut (2018) UV ink on canvas, 40 x 51.765 inches



toothy zip (2018) UV ink on canvas, 102 x 74 inches



laced gamut (2018) UV ink on canvas, 40 x 51.765 inches



vitals (ochre) (2018) UV ink on canvas, 40 x 55.094 inches



fact one (2018) unique inkjet monoprint, acrylic resin, caulk, acrylic and enamel paint, 13 % x 15 % framed



fact two (2018) unique inkjet monoprint, acrylic resin, caulk, acrylic and craft paint, 13 % x 15 % framed



fact three (2018) unique inkjet monoprint, acrylic resin, caulk, acrylic and enamel paint, 13 % x 15 % framed



fact four (2018) unique inkjet monoprint, acrylic resin, caulk, 13 % x 15 % framed



baldessari in blues (2017) UV ink on canvas. 96x74 inches



dance (2017)

Dye sublimation print on crepe de chine. 8x10 inches



Odalisque (2017) UV ink on canvas. 96x74 inches



dance (2017) UV ink on canvas. 96x74 inches



red tape (2015) Pigment ink on canvas, 60x40 inches



stak (2017), acrylic on canvas, 40x60 in. (example of observational painting from image designed using technology)




WHHSBTA (2015)
Pigment ink on canvas, 74x55 inches



high femme (2016), acrylic, UV ink on canvas and spray paint, 40x60 in.



Installation shots of MFA thesis exhibition, "body poems in suspended space" at CentralTrak, Dallas, TX




body poems in suspended space_N+8 (2016) archival inkjet on Hahnemuhle canvas, 40"x60"




body poems in suspended space_N0 (2016) archival inkjet on Hahnemuhle canvas, 40"x60"



advancement (2016) oil, acrylic and inkjet on canvas, 48x70 in.



Foundations of Digital Art and Design Shaping Composition Digital Painting Assignment Chase Bridgeman



Foundations of Digital Art and Design Shaping Composition Digital Painting Assignment Dylan Smalling





Foundations of Digital Art and Design Shaping Composition Digital Painting Assignment Michelle Ortiz





Design I Introductory monochromatic painting exploring value, shape and negative space.

Students create a foreground painting and a background painting.



Foundations Drawing Ink underdrawing, Charcoal coating, subtractive modeling of form and value relationships.

The subject matter for the drawing was an exploratory sculpture that students created using cardboard, paper, clay and wire to explore form and line.



Foundations. In this assignment, I ask students to draw a crumpled paper as a value study. Because the shapes are ambiguous, but the value scale limited, I am asking the students to portray shape as value.



Painting 2
Personal project derived from the student's visual journal.



Painting 1
Conceptual project. The student chooses or makes an object to paint with.
Painting 1: Student paints the object. Painting 2:
Student paints the painting of the object using the object.



Painting 1

EXPRESSIVE COLOR - Digital > Print > Paint

Students create a composition in the additive
(RGB) system using projected light, and
re-create it using subtractive (CMY, print, and
RYB, paint) systems. By the time the student is
done, she has used all three primary systems
-- screen (RGB), print (CMY) and paint (RGB).



Design 1
After Effects Student Reel
https://www.youtube.com/
watch?v=T1h
NPPous&t
=155s



Foundations Student Exhibition Installation view









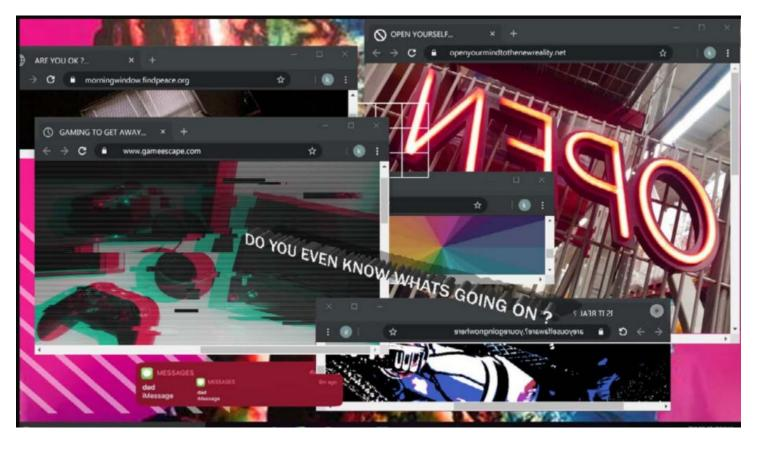




Pdf ebook Haley Villareal Design I




Digital painting Allison Umlauf Expanded painting



Experimentally coded website
Design I student
Kaitlin Gonzalez



https://wwwkaylacc44.wixsite.com/kaccollections THERE ARE 2 GRADIENT IMAGES ON WEB (TOTAL= 20)




Pdf ebook Design I student Kayla Clinton



Animation Design I student Brandon Luellen




Experimentally coded website with animation Design I student Bryan Castillo



Digital Art Foundations Introductory Photoshop Collage assignment Hafsa Siddiqui



Digital Art Foundations Introductory Photoshop Collage assignment Chloe Chu



Foundations
2D Design Fundamentals
Grid, scale and proportion
Students create a collage
and then reproduce it as a
larger painting and a smaller
painting.

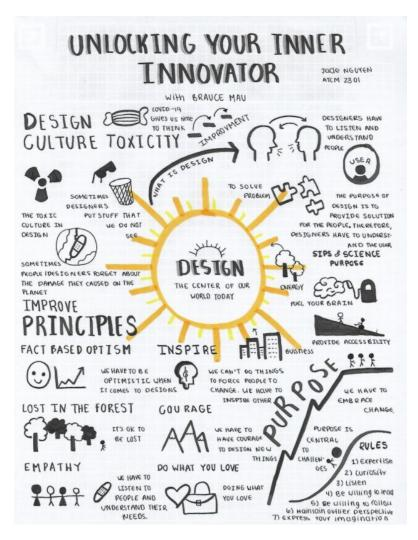








Scanner Painting Workshop at the Nasher Sculpture Center



Digital Art Foundations
Sketchnoting - Visual thinking and digital drawing
Jade Nguyen





Day 1: In-class paper frame exercise. Exploring the implications of the basic choice of either cutting or tearing the paper, choosing the shape of the "frame" and selecting subject matter. No two "pieces" on day one are ever the same, even given these tight constraints. This assignment prompts a lesson on the 3 basic elements of art -- form, subject matter and content.



Self portrait Internet art object Spencer Nelson





Foundations Idea development: thumbnails George Kelly



Black mass George Kelly



Graduate Painting, Digital Imaging and Video Video painting project



Graduate Painting, Digital Imaging and Video

Digital fabrication project using 3D modeling and printing with LEDs.